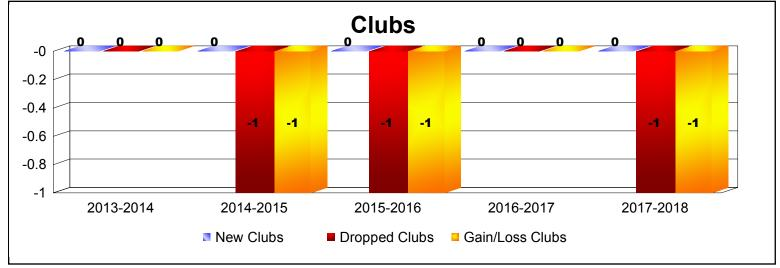
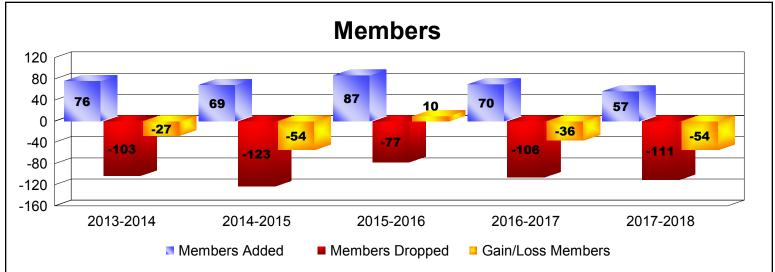
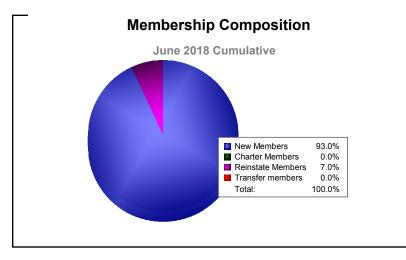
District 1 CS

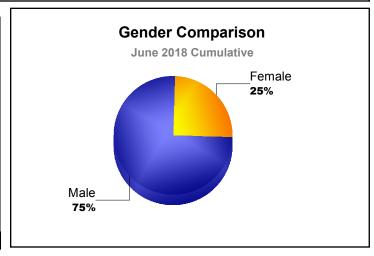
As of June 2018 Cumulative

Year	New Clubs	Dropped Clubs	Gain/ Loss Clubs	New Members	Charter Members	Reinstate Members	Transfer Members	Total Member Added	Total Members Dropped	Gain/ Loss Members
2013-2014	0	0	0	74	0	2	0	76	-103	-27
2014-2015	0	-1	-1	62	0	1	6	69	-123	-54
2015-2016	0	-1	-1	76	0	7	4	87	-77	10
2016-2017	0	0	0	52	0	17	1	70	-106	-36
2017-2018	0	-1	-1	53	0	4	0	57	-111	-54
Average	0	-1	-1	63	0	6	2	72	-104	-32









MBR0065 Page 1 of 1 8/27/2018 9:26:40AM